

FMCP1036 DATA SHEET

Drop-In 90 Degree Hybrid Coupler From 225 MHz to 450 MHz Rated To 800 Watts

The FMCP1036 operates from 225 MHz to 450 MHz and can handle 800 watts of power with 20 dB isolation. The package is 2.65 inch by 2.65 inch package and is attached to the heat sink by two screws. The gold plated leads are soldered to the PCB. This 90 degree hybrid has a VSWR of 1.25:1 and an insertion loss of 0.2 dB.

The FMCP1036 is part of Fairview Microwave's family of 90 degree hybrid couplers in drop-in packages. These couplers feature small drop-in packages that can handle power up to 1000 watts. They are available in both narrow and broad bandwidths. These quadrature hybrids are excellent for any situation to either equally split an input signal into two paths with a 90 degree phase shift between them or to combine two signals while maintaining high isolation between them.

Electrical Specifications

Description	Min	Тур	Max	Units
Frequency Range	225	_	450	MHz
Impedance		50		Ohms
Phase Difference		90		Degrees
Insertion Loss			0.2	dB
Isolation	20			dB
VSWR			1.25:1	
Amplitude Balance		0.5		dB
Phase Balance		5		Degrees
Input Power (CW)			800	Watts

San Jan Pairviow Mecroso Franzes An Millowave

Features:

- 800 watts power
- 20 dB isolation
- 225 MHz to 450 MHz Frequency Range
- Gold plated leads
- 1.25:1 VSWR
- 2.65 inch by 2.65 inch package
- Attach to heat sink by two screws

Applications:

- Power amplifier
- Mixers
- Power dividers/combiners
- Antenna feeds
- Attenuators
- Switches
- Phase shifters

Mechanical Specifications

Size	
Length	2.65 in [67.31 mm]
Width	0.35 in [8.89 mm]
Height	2.65 in [67.31 mm]

Configuration

Mechanical Specification Notes: Finish per MIL-DTL-5541, Type 2, Rev. F, Class 3

Environmental Specifications

Temperature Operating Range

-55 to 85 deg C

Compliance Certifications (visit www.FairviewMicrowave.com for current

document)

RoHS Compliant	
REACH Compliant	

12/17/2014

Plotted and Other Data

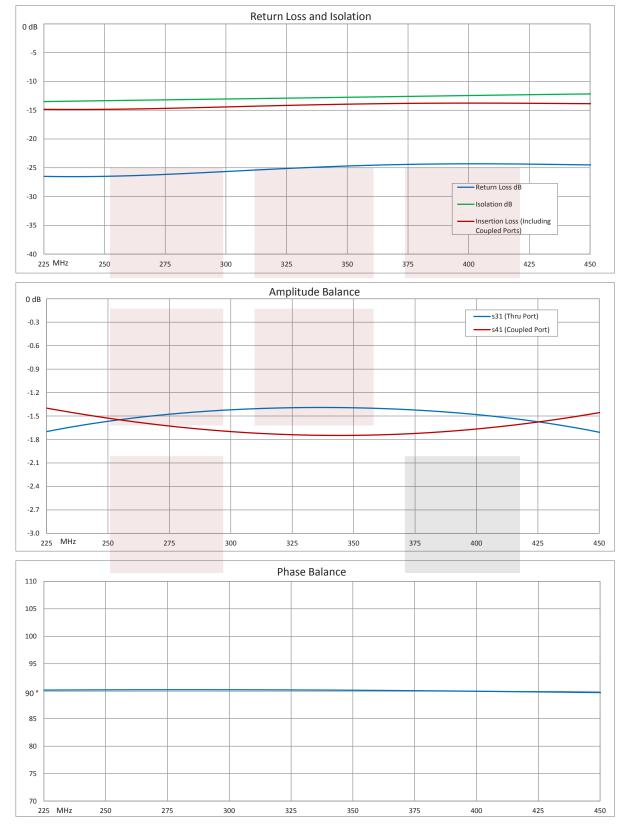
Notes:

Fairview Microwave 1130 Junction Dr. #100 Allen, TX 75013 Tel: 1-800-715-4396 / (972) 649-6678 Fax: (972) 649-6689 www.fairviewmicrowave.com sales@fairviewmicrowave.com





Typical Performance Data








Drop-In 90 Degree Hybrid Coupler From 225 MHz to 450 MHz Rated To 800 Watts from Fairview Microwave is in-stock and available to ship same-day. All of our RF/microwave products are available off-the-shelf from our ISO 9001:2008 certified facilities in Allen, Texas. Fairview Microwave is RF on-demand.

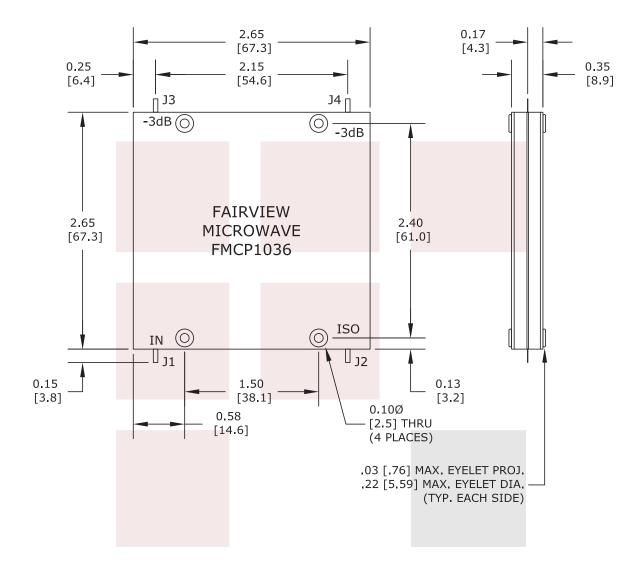
For additional information on this product, please click the following link: Drop-In 90 Degree Hybrid Coupler From 225 MHz to 450 MHz Rated To 800 Watts FMCP1036

URL: http://www.fairviewmicrowave.com/90-degree-hybrid-coupler-225-450-mhz-800-watts-fmcp1036-p.aspx









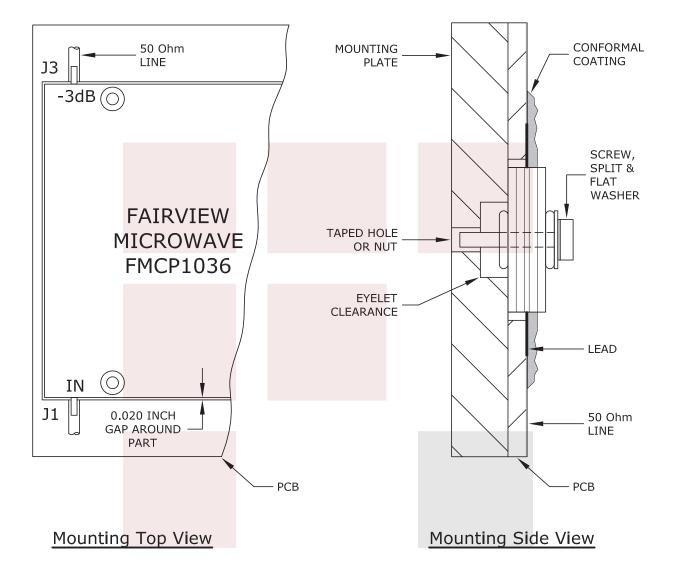
	PORT CONFIGURATION				
TOLERANCE XX + 02 [50]	INPUT	J1	J2	J3	J4
IOLERANCE .XX ± .02 [.50] IN [mm] .XXX ± .005 [.127]	J1		ISOLATION	-3dB<0 DEG	-3dB<90 DEG
ANG. ± 1/2°	J2	ISOLATION		-3dB<90 DEG	-3dB<0 DEG
,	J3	-3dB<0 DEG	-3dB<90 DEG		ISOLATION
* THESE DIMENSIONS AND TOLERANCES SUPERSEDE NOTE #1 ON TITLE BLOCK.	J4	-3dB<90 DEG	-3dB<0 DEG	ISOLATION	
FAIRVIEW MICRO	NOTES: 1. UNLESS OTHERWISE SPECIFIED ALL DIMENSIONS ARE NOMINAL. 2. ALL SPECIFICATIONS ARE SUBJECT TO CHANGE WITHOUT NOTICE AT ANY TIME. 3. DIMENSIONS ARE IN INCHES [mm].				
TITLE			DWG NO CAGE CODE		

Drop-In 90 Degree Hybrid Coupler From 225 MHz to 450 MHz Rated To 800 Watts

DWG NO FMCP1036			CAGE C		FKR5	
CAD FILE	121415	SHEET	SCAL	E N/A	SIZE A	2233







NOTE:

- 1. CONFORMAL COATING IS RECOMMENDED AT THE LEAD / 50 Ohm LINE INTERFACE FOR HIGH POWER APPLICATIONS TO PREVENT VOLTAGE ARCING.
- 2. TO INSURE PROPER GROUNDING THE BOTTOM PLATE OF COUPLER MUST LAY FLAT ON MOUNTING SURFACE. PLEASE ALLOW CLEARANCE FOR ALL EYELET PROJECTIONS IN BASE PLATE.
- 3. SOLDER LEADS TO 50 Ohm LINES USING LEAD FREE OR Sn63 ALLOY.
- 4. TORQUE STAINLESS STEEL SCREW, SPLIT AND FLAT WASHER TO 2.5 in-lbs.

FAIRVIEW MICROWAVE INC.	NOTES: 1. UNLESS OTHERWISE SPECIFIED ALL DIMENSIONS ARE NOMINAL. 2. ALL SPECIFICATIONS ARE SUBJECT TO CHANGE WITHOUT NOTICE AT ANY TIME. 3. DIMENSIONS ARE IN INCHES [mm].					
Drop-In 90 Degree Hybrid Coupler From 225 MHz to	DWG NO FMCP1036			CAGE CODE 3FKR5		
450 MHz Rated To 800 Watts	CAD FILE 121415	SHEET	SCALI	E N/A	SIZE A	2233