


1050 nm Booster Optical Amplifier



PM Fiber



Description

Thorlabs' BOA1050P High-Power Booster Optical Amplifier (BOA) is designed to amplify polarized optical signals near 1050 nm. It is an ideal gain medium for implementing wide bandwidth tunable lasers. The semiconductor device is housed in a standard 14-pin butterfly package with FC/APC connectors. Polarization maintaining PM980-XP fiber is used on both input and output sides. An integrated TEC and thermistor provide temperature control to stabilize the gain and optical spectrum.

Specifications

These operating specifications are a consistent set of values, which will yield the specified performance.

CW; $T_{CHIP} = 25 \,^{\circ}\text{C}$; $T_{CASE} = 0 - 70 \,^{\circ}\text{C}$

orty : Chir of : CASE ; o						
BOA1050P Specifications						
	Symbol	Min	Typical	Max		
Center Wavelength ^a	λ_{C}	1020 nm	1040 nm	1060 nm		
Operating Current	I _{OP}	ı	-	600 mA		
Optical 3 dB Bandwidth	BW	75 nm	85 nm	•		
Small Signal Gain @ P _{IN} = -20 dBm ^{b,c}	G	24 dB	28 dB	-		
Saturation Output Power (@ -3 dB) ^{b,c}	P _{SAT}	14 dBm	17 dBm	1		
Gain Ripple (rms) ^b	δG	ı	-	0.5 dB		
Noise Figure ^{b,c}	NF	ı	7.5 dB	10 dB		
Forward Voltage ^b	V_{F}	ı	1.7 V	3.0 V		
TEC Operation (Typical/Max @ T _{CASE} = 25 °C / 70 °C)						
TEC Current	I _{TEC}	-	0.3 A	1.5 A		
TEC Voltage	V_{TEC}	-	0.4 V	4.0 V		
Thermistor Resistance	R _{TH}	-	10 kΩ	-		



- a. This is the center wavelength of the amplified spontaneous emission (ASE), and is not necessarily the operating wavelength. To yield the specified saturated output power (P_{SAT}), a wavelength around 1050 nm was selected as operating wavelength.
- b. At I_{OP}
- c. At 1054.7 nm

BOA1050P Absolute Maximum Ratings ^a					
	Symbol	Min	Max		
Operating Current	I _{OP}		650 mA		
Optical Output Power, CW	P _{Out}	-	100 mW		
Chip Temperature (TEC)	T_{Chip}	10 °C	30 °C		
Case Temperature	T_{Case}	0 °C	70 °C		

a. Absolute maximum rating specifications should never be exceeded. Operating at or beyond these conditions can permanently damage the amplifier.

THORLAS

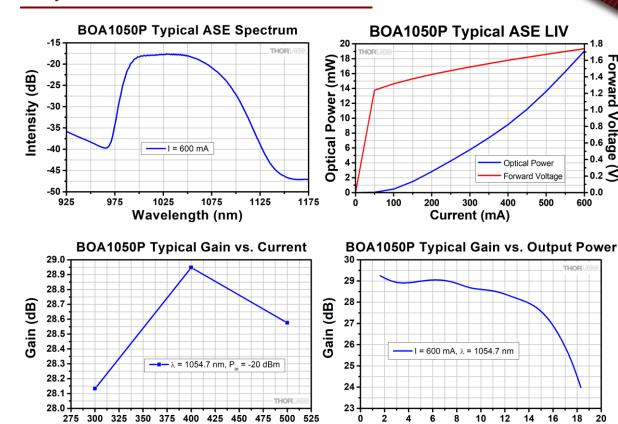
0.2

-0.0

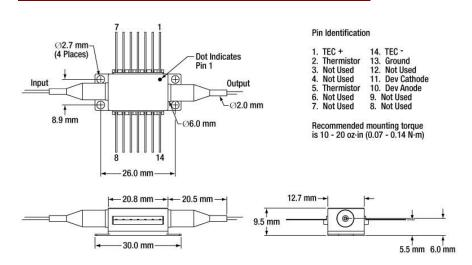
600

Output Power (dBm)

Performance Plots



Drawings



Current (mA)